

Before we

START TRADISE

... Let's get you primed!

Within this brand book, you'll discover our strategic positioning, visual identity, and comprehensive details about the Hantec Markets brand, from our aesthetic appeal to our tone, and from our messaging to its delivery.

This brand book is your essential companion to understanding the essence of Hantec Markets. It offers a clear perspective on how we communicate, engage, and build trust with our clients, ensuring that every touchpoint reflects our commitment to integrity, innovation, and exceptional service in the world of trading.



Neet the NEXT LEVEL OF TRADING.

01 OUR BRAND

Active markets Why, How, & What Mission statement Our values

- **02 BRAND VOICE**Key pillars
- O3 OUR LOGO
 Primary logo
 Primary logo usage
 Tagline
 Tagline usage
 Tagline font
 Logo partnership


04 OUR PALETTE

Brand colours
Colour gradients
CTA buttons
CTA buttons usage

05 OUR TYPEFACE

Our fonts
Font hierarchy
Fonts (Thailand)

Our Our Brand



Our brand

Active markets



Our brand

Why, how & what



WHY WE'RE HERE

To provide a trusted platform for traders in all market conditions.

HOW WE DO IT

By offering diverse assets and unwavering support to like-minded traders.

WHAT WE DO

We deliver tailored trading experiences that prioritise transparency and reliability, keeping traders engaged and empowered.

Mission statement



Our brand

Our values



Own It, Every Time

We don't just meet expectations – we own them.

Make Things Happen

We're driven by action.

Relationships Matter

Trust is built, not given.

Integrity is Everything

No shortcuts, no compromise.

02 Brand Voice

Verbal identity

Brand voice

A brand's character is made up of many different attributes, the sum of which is far more powerful than any single trait. By attaching human attributes to a brand name, we humanise our business and create an emotional connection with our audience.

Key considerations:

No guarantees or promises

Avoid making unrealistic promises or guarantees about profits or outcomes.

Positive interaction

Avoid negative comparisons with competitors.

Engagement

Speak to the reader, not at them, and provide clear next steps.

Data-driven

Lead with data where possible to reinforce points.

Focus

Keep content focused and use examples to clarify complex ideas.

1. Authority

Provide definitive answers without ambiguity.

2. Simplicity

Make content easy to understand on the first read.

3. Relevance

Always answer "so what?" to ensure clarity and importance.

1. Authority

In the world of financial markets, our clients seek clear, concise, and reliable information. We provide definitive answers without ambiguity, ensuring that our content stands as a pillar of trust and expertise. Our tone is confident and knowledgeable, helping clients make informed decisions.

Definitive but not rigid
Confident but not arrogant
Informative but not overwhelming
Professional but not detached

2. Simplicity

We believe that complex financial concepts can and should be made easy to understand. Our content is crafted to be straightforward and digestible on the first read. By eliminating jargon and breaking down complex ideas, we empower our clients to make informed decisions quickly and confidently.

Clear but not simplistic
Concise but not lacking depth
Straightforward but not blunt
Engaging but not frivolous

3. Relevance

Every piece of content we create must answer the question, "So what?" Ensuring our information is always relevant, clear, and important to our clients is crucial. We focus on delivering actionable insights and practical advice that directly impacts their trading and investment decisions.

Pertinent but not preachy
Insightful but not overly complex
Timely but not rushed
Useful but not overwhelming

O3 Our Logo



Primary logo





PRIMARY LOGO – APPEARANCE

The primary logo is made up of two elements: The HANTEC MARKETS word mark and Hantec 'H'.

The word mark appears in black or white depending on the background used, with the 'H' in red as illustrated.

HANTEC MARKETS WORDMARK

POSITIVE

R255 / G255 / B255 C0 / M0 / Y0 / K0 Hex #FFFFF

NEGATIVE

R0 / G0 / B0 C0 / M0 / Y0 / K100 Hex #000000

HANTEC MARKETS 'H'

HANTEC RED

R244 / G0 / B0 C4 / M100 / Y95 / K0 Hex #F40000

DOWNLOAD

Primary logo





PRIMARY LOGO - GREYSCALE

When the media dictates a monotone logo, the entire logo appears in white or black depending on the background, as illustrated.

POSITIVE

R255 / G255 / B255 C0 / M0 / Y0 / K0 Hex #FFFFF

NEGATIVE

R0 / G0 / B0 C0 / M0 / Y0 / K100 Hex #000000

DOWNLOAD

Primary logo usage



PRIMARY LOGO – USAGE

Always give the logo sufficient space to breath in designs allowing a minimum area of clear space around the logo as shown.

Tagline





TAGLINE – APPEARANCE

Our tagline 'TRADE BETTER' communicates Hantec's point of difference in the simplest and quickest way possible.

The tagline usage should only be used on advertising channels, rather than organic channels.

The tagline only appears in black or white with the logo lock-up.

HANTEC MARKETS TAGLINE

WHITE

R255 / G255 / B255 C0 / M0 / Y0 / K0 Hex #FFFFFF

BLACK

R0 / G0 / B0 C0 / M0 / Y0 / K100 Hex #000000

DOWNLOAD

Tagline usage




TAGLINE - USAGE

Always allow a minimum area of clear space around the logo and tagline as shown.

The logo with tagline should be used ONLY on advertising material, and NOT on our organic channels.

Tagline font



TAGLINE -FONT

POPPINS - SEMIBOLD

This is the tagline specific font and should be used whenever the tagline is used.

KERNING

Metrics

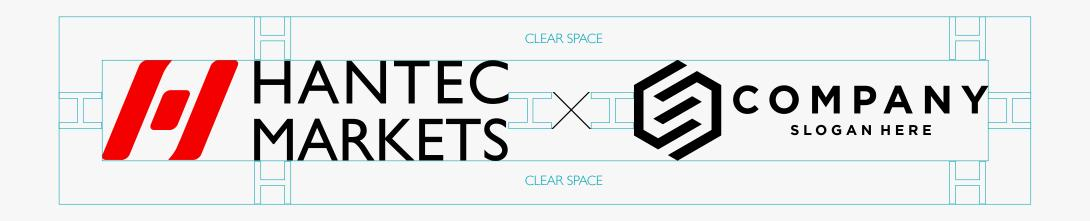
TRACKING

Apply +660 tracking

Poppins - Semibold

ABCDEFGHIJKLMNOPQRSTUVWXYZ

Partnership side-by-side





OUR LOGO PARTNERSHIP SIDE-BY-SIDE

The "x" partner logo divider must always be used to separate the Hantec logo from the partner logo.

Ensure the logo has adequate breathing space in all designs, with a minimum clear space around it as demonstrated.

Partnership stacked








OUR LOGO - PARTNERSHIP STACKED

The "x" partner logo divider must always be used to separate the Hantec logo from the partner logo.

Ensure the logo has adequate breathing space in all designs, with a minimum clear space around it as demonstrated.

Our Our Palette



Brand colours

HANTEC RED

#F40000 R244 G0 B0 C0 M100 Y100 K0

JET BLACK #000000 R0 G0 B0 C0 M0 Y0 K100

PURE WHITE

#FFFFFF R255 G255 B255 C0 M0 Y0 K0

SECONDARY TURQUOISE #0FB2A5 R15 G178 B165 C75 M0 Y43 K0

BRAND COLOURS

Hantec's signature red, complimented by white and black, form the primary colours of our brand palette. The foundation of our brand, they provide the starting point for everything we design.

The 'Secondary Turquoise' should solely serve its intended purpose as a secondary colour. It shouldn't dominate our primary colours but should be used sparingly as an accent to enhance the brand.

Please refer to the visuals with in this document for usage of colours.

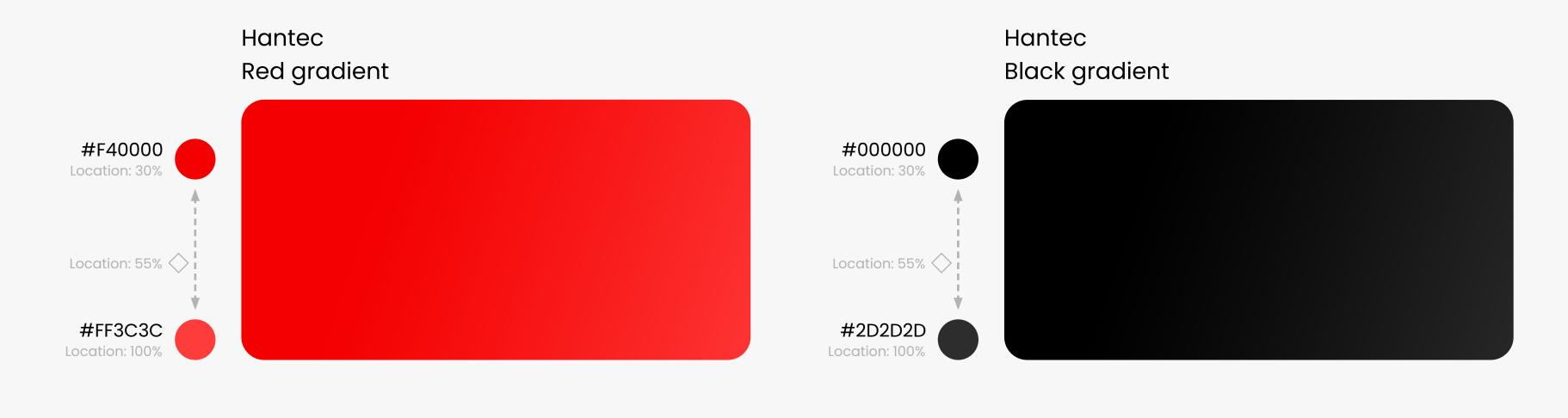
Use of additional colours

Additional colours are only permitted under specific circumstances. When using images that need to represent assets or instruments—such as Gold, Silver, Starbucks, Oil, Coffee, etc.— you may incorporate colours that accurately reflect these items or brand.

This exception is made to ensure visual clarity and relevance in portraying various financial instruments and assets.

DOWNLOAD

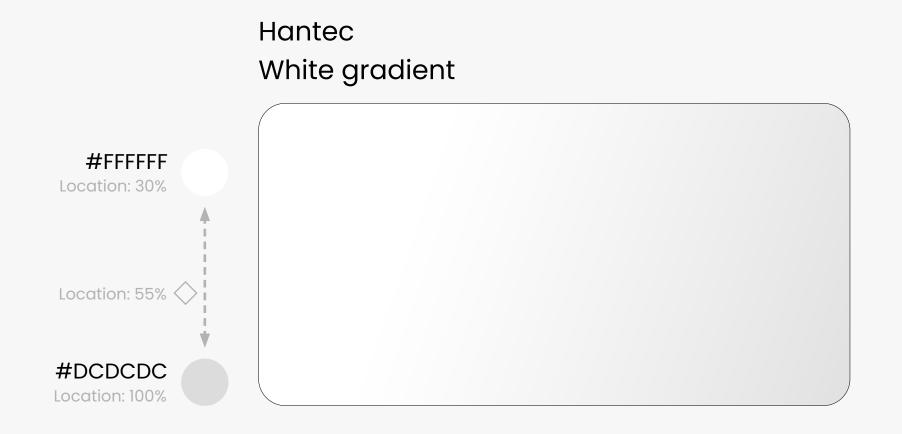
Background colour gradients




BACKGROUND COLOUR GRADIENTS

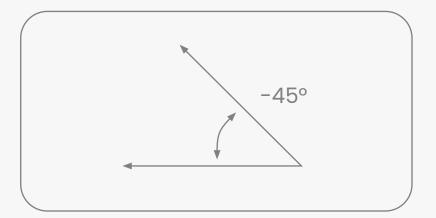
These gradients are formed of our primary colours. They should **ONLY** be used as background colours to create visual interest and depth. It's important to ensure that these gradients are **NOT** applied to text, as this can affect readability and dilute our brand message.

Use them thoughtfully to enhance the overall design without overpowering the primary content.





GRADIENT ANGLE



HANTEC MARKETS | PLAYBOOK

Hantec

CTA buttons

Primary button (Red)

START TRADING NOW

Colour: Solid Red

Font: Poppins SemiBold (UPPERCASE)

Usage: Used across all channels as the main attention-grabber (ie. paid ads, social media, website, emails).

Secondary button (White)

START TRADING NOW

Colour: Solid White

Font: Poppins SemiBold (UPPERCASE)

Usage: Used when the red button does not contrast well with the background for visual clarity.

Tertiary button (Black)

START TRADING NOW

Colour: Solid Black

Font: Poppins SemiBold (UPPERCASE)

Usage: Reserved exclusively for use on the Hantec Markets website for a neutral and professional option.

Primary ghost button

START TRADING NOW

Secondary ghost button

START TRADING NOV

Tertiary ghost button

START TRADING NOW

Solid CTA buttons

In order to maintain a cohesive and professional brand identity, it is essential that all Call to Action (CTA) buttons adhere to a consistent set of guidelines.

These guidelines ensure that our buttons are easily recognisable and effective across all platforms and mediums, from our website to social media and advertising.

The width of the buttons are adjustable depending on where it is placed. Please follow the padding here when creating CTA buttons. Corners of the button should follow these references.

Ghost CTA buttons


Website ONLY

Ghost buttons are outlined versions of our solid colour buttons and are intended exclusively for use on the Hantec Markets website.

They provide a subtle, less prominent option for calls to action while maintaining brand consistency and visual appeal.

CTA buttons - usage

Rounded corners are more recognisable.



yperace

Our typeface

Fonts

Poppins SemiBold

ABCDEFGHIJKLMNOPQRSTUVWXYZ abcdefghijklmnopqrstuvwxyz 1234567890£\$€&# =+[]\:',./!?@%*{}

Poppins Regular

ABCDEFGHIJKLMNOPQRSTUVWXYZ abcdefghijklmnopqrstuvwxyz 1234567890£\$€&# =+[]\:',./!?@%*{}

FONT - PRIMARY

POPPINS SEMIBOLD – this is the primary font and should be used for headlines and sub-headlines across all brand communications.

KERNING

Metrics

TRACKING

Use '0' when spacing out letters

LEADING

Should be 20% more than the point size

FONT - SECONDARY

POPPINS REGULAR & SEMIBOLD

 this is the secondary font and should be used for body copy across all brand communications.

KERNING

Metrics

TRACKING

Use '0' when spacing out letters

LEADING

Should be 20% more than the point size

DOWNLOAD

Our typeface

Hierarchy

1 — Lorem ipsum 2 Dolor sit amet Dolore magna aliquam erat volutpat. Ut wisi enim ad minim veniam, quis nostrud exerci tation ullamcorper suscipit lobortis nisl ut aliquip ex ea commodo consequat. Duis autem vel eum iriure dolor in hendrerit. In vulputate **Velit esse** Lorem ipsum dolor Lorem ipsum dolor Lorem ipsum dolor Molestie consequat, vel illum dolore eu feugiat nulla facilisis at vero eros et accumsan et iusto odio dignissim qui blandit praesent luptatum zzril delenit augue duis dolore te feugait nulla facilisi. Lorem ipsum dolor sit amet, cons ectetuer adipiscing elit, sed diam nonummy nibh euismod tincidunt ut laoreet dolore magna aliquam erat volutpat.

FONTS - HIERARCHY

This is a guide for hierarchy of the Hantec fonts:

- 1. SECONDARY HEADING
 Set in Poppins Regular
- 2. MAIN HEADING / MESSAGE
 Set in Poppins SemiBold and Regular
- **3. BODY COPY**Set in Poppins Regular
- **4. HIGHLIGHT AND TITLING**Set in Poppins SemiBold or Regular as required
- **5. BULLETS AND NUMBERING**Set in Poppins SemiBold
- 6. TERMS & CONDITIONS
 Set in Poppins Regular

Our typeface

Fonts (Thailand ONLY)

Prompt SemiBold

กขฃคฅฆงจฉชชญญฎฐฑฒณดตถท ธนบปผฝพฟภมยรลวศษสหผ์อฮ ๑๑๒๓๕๕๖๗๘๙

Prompt Regular

กขฃคฅฆงจฉชซณญฎฎฐฑฒณดตถท ธนบปผฝพฟภมยรลวศษสหผ่อฮ ๐๑๒๓๔๕๖๗๘๙

FONT -PRIMARY

PROMPT SEMIBOLD – this is the primary font and should be used for headlines and sub-headlines across all brand communications.

KERNING

Metrics

TRACKING

Use '0' when spacing out letters

LEADING

Should be 20% more than the point size

FONT -SECONDARY

PROMPT REGULAR – this is the secondary font and should be used for body copy across all brand communications.

KERNING

Metrics

TRACKING

Use '0' when spacing out letters

LEADING

Should be 20% more than the point size

DOWNLOAD



CONTACT

MARKETING TEAM

marketing@hmarkets.com